TB100513 tables (page 1 to page 8)



Field of view of the objectives for 2034 Video microscope (NO ROLL)

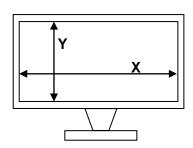
(**only video** with coaxial light, reflected light by Pen Light)



Magnification referred to a 15,5" monitor

It means, if you take a ruler and put it on your monitor on the object to be measured, that you known real measures, you can calculate the effective field of view that is obtained with "objective-monitor" used.

Ex.: 100mm on your monitor of an object with real measure of 2mm it means that, the objective enlarge the image of 50 times and in this case you are using the objective D-50.



The field of view that is obtained with a specific objective is always the same on any monitor, it changes only the size of the objects showed on various monitor

_	jective Jens		1.3 Mpx (1.3 Mpx CCD 1/3"		CD 1/2,5"
magnetic attack		Code	Magnification	Field of view (mm)	Magnification	Field of view (mm)
*	25	0025-00PL 34-540M	-	-	-	-
*	30	0030-00PL 34-540M	32X	10.1x5.64	28X	11.7x6.54
*	40	0040-00PL 34-540M	-	-	-	-
*	50	0050-00PL 34-540M	52X	6.1x3.41	45X	7.2x4,02
*	75	0075-00PL 34-540M	78X	4.2x2.35	65X	4.8x2,68
*	100	0100-00PL 34-540M	105X	3.1x1.73	85X	3.6x2,01
*	150	0150-00PL 34-540M	170X	1.9x1.06	140X	2.2x1,23
	200	0200-CLPL 34-540M	-	-	-	-
	320	0320-CLPL 34-540M	340X	0.9x0.5	290X	1.1x0,61
	475	0475-CLPL 34-540M	490X	0.65x0,36	420X	0.75x0,42
	750	0750-CLPL 34-540M	875X	0.4x0.22	750X	0.45x0,25
	1100	1100-CLPL 34-540M	1230X	0.26x0.15	1050X	0.3x0,17
	1500	1500-CLPL 34-540M	1760X	0.17x0.09	1500X	0.2x0,11
	2350	2350-CLPL 34-540M	2575X	0.11x0.06	2200X	0.13x0,07

^{(*):} Only using with pen light.



Field of view of the objectives for 2054 Video microscope (NO ROLL)

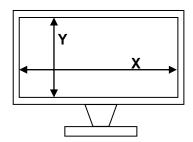




Magnification referred to a 15,5" monitor

It means, if you take a ruler and put it on your monitor on the object to be measured, that you known real measures, you can calculate the effective field of view that is obtained with "objective-monitor" used.

Ex.: 100mm on your monitor of an object with real measure of 2mm it means that, the objective enlarge the image of 50 times and in this case you are using the objective D-50.



The field of view that is obtained with a specific objective is always the same on any monitor, it changes only the size of the objects showed on various monitor

	jective lens	Onda	1.3 Mpx CCD 1/3"		5 Mpx CCD 1/2,5"	
magnetic attack		Code	Magnification	Field of view (mm)	Magnification	Field of view (mm)
*	25	0025-00PL 34-540M	-	-	35X	9.6x5.36
*	30	0030-00PL 34-540M	-	-	-	ı
*	40	0040-00PL 34-540M	40X	8.1x4.4	34X	9,4x5,2
*	50	0050-00PL 34-540M	64X	5.1x2,85	55X	6x3.35
*	75	0075-00PL 34-540M	88X	3.6x2.01	75X	4.2x2.35
*	100	0100-00PL 34-540M	120X	2.8x1.56	100X	3.3x1.84
*	150	0150-00PL 34-540M	185X	1.7x0.95	-	-
	200	0200-CLPL 34-540M	-	-	-	-
	320	0320-CLPL 34-540M	375X	0.9x0.5	320X	1x0.56
	475	0475-CLPL 34-540M	540X	0.6x0.34	460X	0.7x0.39
	750	0750-CLPL 34-540M	880X	0.35x0.2	750X	0.4x0.22
	1100	1100-CLPL 34-540M	1290X	0.26x0.15	1100X	0.3x0.17
	1500	1500-CLPL 34-540M	1760X	0.17x0.09	1500X	0.2x0.11
	2350	2350-CLPL 34-540M	2600X	0.1x0.06	2200X	0.13x0.07

^{(*):} Only using with pen light.



Field of view of the objectives for 2034 ROLL Video microscope

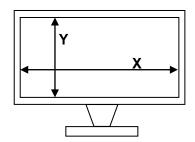




Magnification referred to a 15,5" monitor

It means, if you take a ruler and put it on your monitor on the object to be measured, that you known real measures, you can calculate the effective field of view that is obtained with "objective-monitor" used.

Ex.: 100mm on your monitor of an object with real measure of 2mm it means that, the objective enlarge the image of 50 times and in this case you are using the objective D-50.



The field of view that is obtained with a specific objective is always the same on any monitor, it changes only the size of the objects showed on various monitor

Objective lens	Ondo	1.3 Mpx CCD 1/3"		5 Mpx CCD 1/2,5"	
magnetic attack	Code	Magnification	Field of view (mm)	Magnification	Field of view (mm)
* 25	0025-00PL 34-540M	28X	12x6.7	25X	13.7x7.65
* 30	0030-00PL 34-540M	-	-	28X	11.6x6.48
* 40	0040-00PL 34-540M	-	-	-	-
* 50	0050-00PL 34-540M	52X	6.1x3.41	45X	7.2x4,02
* 75	0075-00PL 34-540M	-	-	-	-
* 100	0100-00PL 34-540M	105X	3.1x1.73	85X	3.6x2.01
* 150	0150-00PL 34-540M	-	-	-	-
200	0200-CLPL 34-540M	210X	1.5x0.84	180X	1.8x1.01
320	0320-CLPL 34-540M	340X	0.9x0.5	290X	1.1x0.61
475	0475-CLPL 34-540M	490X	0.65x0.36	420X	0.75x0.42
750	0750-CLPL 34-540M	875X	0.4x0.22	750X	0.45x0.25
1100	1100-CLPL 34-540M	1230X	0.26x0.15	1050X	0.3x0.17
1500	1500-CLPL 34-540M	1760X	0.17x0.09	1500X	0.2x0.11
2350	2350-CLPL 34-540M	2575X	0.11x0.06	2200X	0.13x0.07

^{(*):} Only using with pen light.



Field of view of the objectives for 2054 ROLL Video microscope

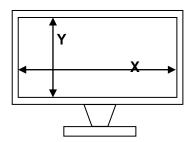




Magnification referred to a 15,5" monitor

It means, if you take a ruler and put it on your monitor on the object to be measured, that you known real measures, you can calculate the effective field of view that is obtained with "objective-monitor" used.

Ex.: 100mm on your monitor of an object with real measure of 2mm it means that, the objective enlarge the image of 50 times and in this case you are using the objective D-50.



The field of view that is obtained with a specific objective is always the same on any monitor, it changes only the size of the objects showed on various monitor

Objective lens	01.	1.3 Mpx CCD 1/3"		5 Mpx CCD 1/2,5"	
magnetic attack	Code	Magnification	Field of view (mm)	Magnification	Field of view (mm)
* 25	0025-00PL 34-540M	28X	12x6.7	25X	13.8x7.7
* 30	0030-00PL 34-540M	25X	10.2x5.7	28X	11.6x6.4
* 40	0040-00PL 34-540M	-	-	-	-
* 50	0050-00PL 34-540M	52X	6.1x3.41	45X	7.2x4.02
* 75	0075-00PL 34-540M	80X	4.1x2.29	68X	4.8x2.68
* 100	0100-00PL 34-540M	105X	3.1x1.73	90X	3.6x2.01
* 150	0150-00PL 34-540M	170X	1.9x1.06	145X	2.2x1.23
200	0200-CLPL 34-540M	210X	1.5x0.84	180X	1.8x1.01
320	0320-CLPL 34-540M	340X	0.9x0.5	290X	1.1x0.61
475	0475-CLPL 34-540M	490X	0.65x0.36	420X	0.75x 0.42
750	0750-CLPL 34-540M	875X	0.4x0.22	750X	0.45x0.25
1100	1100-CLPL 34-540M	1230X	0.26x0.15	1050X	0.3x0.17
1500	1500-CLPL 34-540M	1760X	0.17x0.09	1500X	0.2x0.11
2350	2350-CLPL 34-540M	2575X	0.11x0.06	2200X	0.13x0.07

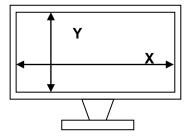
^{(*):} Only using with pen light.

Field of view of the objectives for 2034 Video microscope (NO ROLL) (video and optic with coaxial light, reflected by Pen Light)

Magnification referred to a 15,5" monitor

It means, if you take a ruler and put it on your monitor on the object to be measured, that you known real measures, you can calculate the effective field of view that is obtained with "objective-monitor" used.

Ex.: 100mm on your monitor of an object with real measure of 2mm it means that, the objective enlarge the image of 50 times and in this case you are using the objective D-50.



The field of view that is obtained with a specific objective is always the same on any monitor, it changes only the size of the objects showed on various monitor



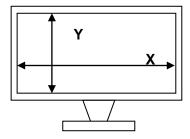
Objective	Optic	1.3 Mpx CCD 1/3"		5 Mpx CCD 1/2,5"	
lens Screw attack	Magnificati on	Field of view (mm)	Video Magnificati on	Field of view (mm)	Video Magnificati on
2X (*)	20X	5.4x3.0	56X	6.0x3.4	45X
4X	40X	2.7x1.5	113X	3.0x1.7	92X
6X	60X	1.9x1.1	161X	2.0x1.1	139X
10X	100X	1.05x0.59	290X	1.2x0.68	230X
15X	150X	0.735x0.41	415X	0.87x0.489	351X
20X	200X	0.55x0.31	555X	0.6x0.34	458X
30X	300X	0.305x0.17	1000X	0.4x0.225	690X

Field of view of the objectives for 2054 Video microscope (NO ROLL) (video and optic with coaxial light, reflected by Pen Light)

Magnification referred to a 15,5" monitor

It means, if you take a ruler and put it on your monitor on the object to be measured, that you known real measures, you can calculate the effective field of view that is obtained with "objective-monitor" used.

Ex.: 100mm on your monitor of an object with real measure of 2mm it means that, the objective enlarge the image of 50 times and in this case you are using the objective D-50.



The field of view that is obtained with a specific objective is always the same on any monitor, it changes only the size of the objects showed on various monitor



Objective	Optic	1.3 Mpx CCD 1/3"		5 Mpx CCD 1/2,5"	
lens Screw attack	Magnificati on	Field of view (mm)	Video Magnificati on	Field of view (mm)	Video Magnificati on
2X (*)	20X	5.4x3.0	56X	6.0x3.4	45X
4X	40X	2.7x1.5	113X	3.0x1.7	92X
6X	60X	1.9x1.1	161X	2.0x1.1	139X
10X	100X	1.05x0.59	290X	1.2x0.68	230X
15X	150X	0.735x0.41	415X	0.87x0.489	351X
20X	200X	0.55x0.31	555X	0.6x0.34	458X
30X	300X	0.305x0.17	1000X	0.4x0.225	690X


Field of view of the objectives for 2034 ROLL Video microscope

(video and optic with coaxial light, reflected by Pen Light)

Magnification referred to a 15,5" monitor

It means, if you take a ruler and put it on your monitor on the object to be measured, that you known real measures, you can calculate the effective field of view that is obtained with "objective-monitor" used.

Ex.: 100mm on your monitor of an object with real measure of 2mm it means that, the objective enlarge the image of 50 times and in this case you are using the objective D-50.



The field of view that is obtained with a specific objective is always the same on any monitor, it changes only the size of the objects showed on various monitor



Objective	Optic	1.3 Mpx CCD 1/3"		5 Mpx CCD 1/2,5"		
lens Screw attack	Magnificati on	Field of view (mm)	Video Magnificati on	Field of view (mm)	" Magniticati	
2X (*)	20X	5.4x3.0	56X	6.0x3.4	45X	
4X	40X	2.7x1.5	113X	3.0x1.7	92X	
6X	60X	1.9x1.1	161X	2.0x1.1	139X	
10X	100X	1.05x0.59	290X	1.2x0.68	230X	
15X	150X	0.735x0.41	415X	0.87x0.489	351X	
20X	200X	0.55x0.31	555X	0.6x0.34	458X	
30X	300X	0.305x0.17	1000X	0.4x0.225	690X	


Field of view of the objectives for 2054 ROLL Video microscope

(video and optic with coaxial light, reflected by Pen Light)

Magnification referred to a 15,5" monitor

It means, if you take a ruler and put it on your monitor on the object to be measured, that you known real measures, you can calculate the effective field of view that is obtained with "objective-monitor" used.

Ex.: 100mm on your monitor of an object with real measure of 2mm it means that, the objective enlarge the image of 50 times and in this case you are using the objective D-50.



The field of view that is obtained with a specific objective is always the same on any monitor, it changes only the size of the objects showed on various monitor



Objective	Optic	1.3 Mpx CCD 1/3"		5 Mpx CCD 1/2,5"	
lens Screw attack	Magnificati on	Field of view (mm)	Video Magnificati on	Field of view (mm)	Video Magnificati on
2X (*)	20X	5.4x3.0	56X	6.0x3.4	45X
4X	40X	2.7x1.5	113X	3.0x1.7	92X
6X	60X	1.9x1.1	161X	2.0x1.1	139X
10X	100X	1.05x0.59	290X	1.2x0.68	230X
15X	150X	0.735x0.41	415X	0.87x0.489	351X
20X	200X	0.55x0.31	555X	0.6x0.34	458X
30X	300X	0.305x0.17	1000X	0.4x0.225	690X